

Activity Pack KS1

This pack contains 10 mixed activities in response to a short film clip

PLEASE NOTE

The Literacy Shed website should ALWAYS be used under the supervision of an adult. There are some clips on the site which are only suitable for use with Year 6 children or KS3. Please ensure that children do not search the website independently.

The activities in this pack are designed to use with the following clip...

https://www.literacyshed.com/cloudylesson.html

Other activities to complete after watching the clip:

- Create your own written or oral weather report including details of some rather strangely shaped clouds!
- Write some speech for the characters in the clip.
- Find out about the different types of clouds.
- Learn about the water cycle.
- Design your own 'wand' shapes for the clouds you would like to produce and try to sketch the cloud to match each.
- Design and create cloud wands.
- Research some famous cloud paintings (e.g. Constable) and use watercolours or shading pencils to recreate.

Questions to ask:

Pause the film before the title scene 'A cloudy lesson' where the house in the clouds is visible.

• What is strange about this house?

Pause the film before the old man blows through the ring.

- Is this an old or young man? How do we know?
- What might their relationship be?
- What do you think he is going to use this tool for?

Pause the film after the old man blows the 1st cloud and gestures the boy to do the same.

- Do you think that this is how clouds are actually made?
- What is the old man saying to the boy?

Finish off this sentence to describe what happened.

o With one little puff...

Pause after the boy blows his little cloud.

• His cloud is small – what other words do we know that we can say instead of small?

• How do you think the little boy is feeling?

Pause the film after the boy breaks the ring.

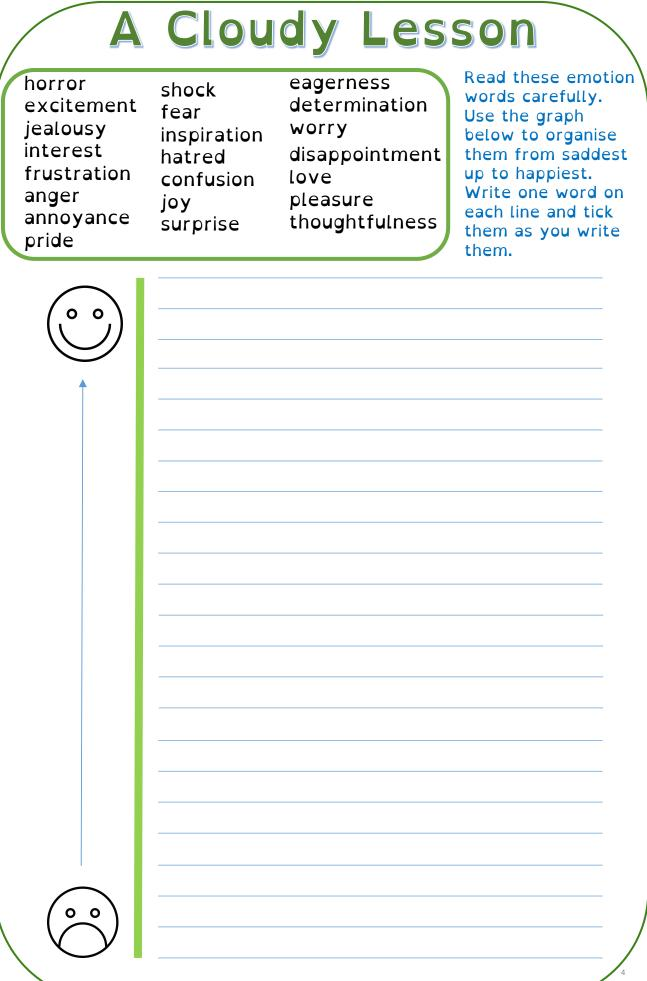
- What has happened?
- What do you think the old man will say to the boy?

Pause the film after the boy has made the ring into a star shape.

• What is the boy's plan?

Watch the film to the end.

- Is this a happy or sad ending?
- How do we know the characters are happy?



The Literacy Shed © 2020

Keep Your Eyes Open

Watch the clip. How many of these emotions / attitudes do you see the characters experiencing throughout the short story?

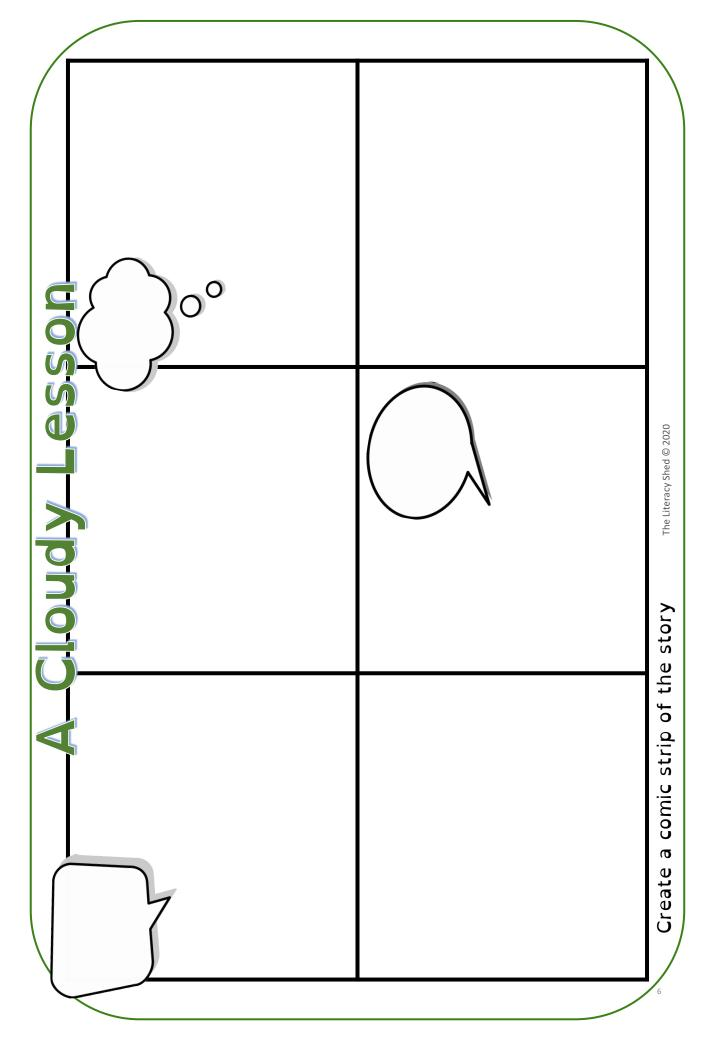
Tick each as you see it (or label with 'M' for Man and 'B' for Boy to show who experienced each emotion).

You may need to watch the clip two or three times.

horror	excitement	jealousy	interest
frustration	anger	annoyance	pride
eagerness	determination	worry	shock
fear	inspiration	hatred	confusion
јоу	surprise	disappointment	love
pleasure	thoughtfulness		

Own ideas:

The Literacy Shed © 2020



Point of view.

Imagine that you are the boy from the clip. Answer the questions below using full, detailed sentences. Try to use some of the emotion words from the previous activities in your answers. You can make up information to help you.

Who is the man and why is he training you?

How were you feeling before your training?

What was it like trying to blow your first cloud?

What did the man say to you when you bent the wand?

Were you expecting what happened next?

How will you remember this day?





The Literacy Shed © 2020

Anagrams

All the words below are related to <u>weather</u> but the letters have been jumbled up. Can you rearrange them back into their correct spelling? The first one has been done for you.

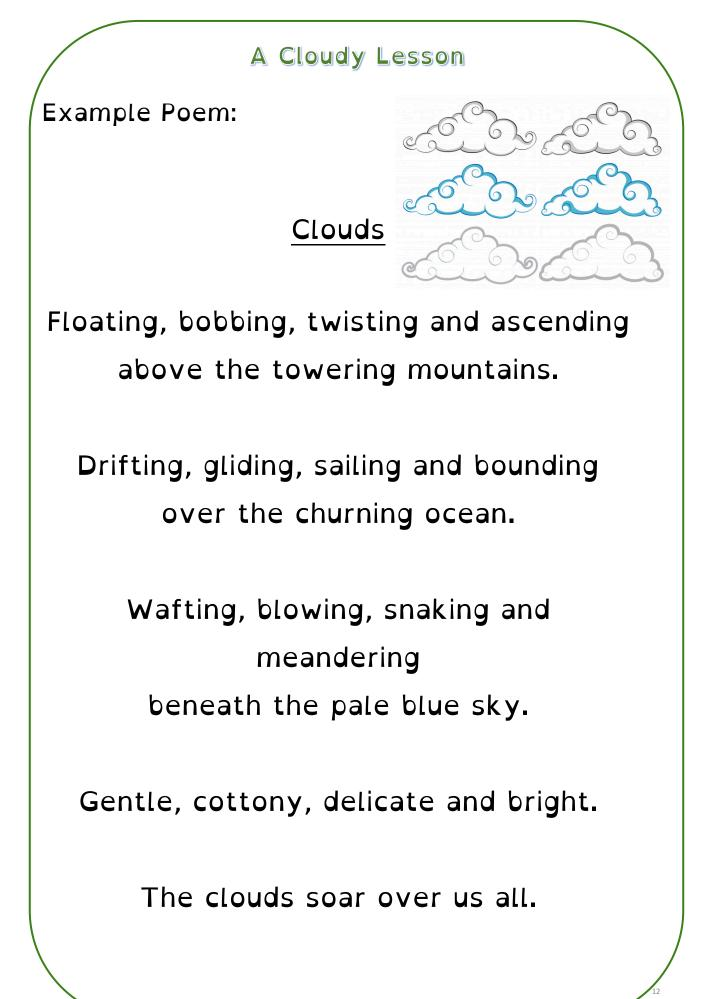
diwd - wind airn wons liha redhunt doluc romst unsinshe aboinwr eslet -






<u>Cloud poetry:</u> Use the vocabulary below to create your own cloud poem. You might choose to write a poem which describes the clouds or you might like to imagine yourself as a cloud. Remember that poems do not need to rhyme. The most important element to a poem is the careful word choice.

<u>adjectives: graceful, tranquil. calm, fluffy,</u> cottony, bright, gentle, delicate, neve—ending <u>verbs:</u> emerge, float, blow, bob, twist, waft, sail, glide, drift, bound, ascend

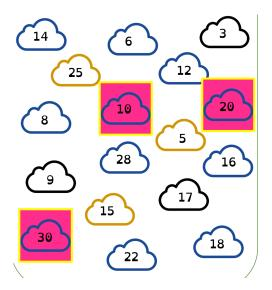




Answer Page

Anagrams: wind rain snow hail thunder cloud storm sunshine rainbow sleet

Cloud colouring:



Repeating patterns: Cloud reflections:

