


GREAT MINDS TOGETHER

GROWTH MINDSET

WORKBOOK



NAME_____

FORM_____

TABLE OF CONTENTS

Activity 1- About me	4
Activity 2- Setting goals	5
Activity 3- My great minds passport	6
Activity 4- The tree	8
Activity 5- Emotional First aid	9
Activity 6- A friend in need is a friend indeed!	10
Activity 7- 10 Questions	12
Activity 8- A trouble shared is a trouble halved	15
Activity 9- Say this instead	16
Activity 10- Learning zones	17
Activity 11- A Game of consequences	18
Activity 12- Mindfulness art	19
Activity 13- Problem Cycle	20
Activity 14- The mask	21
Activity 15- Belief-o-meter	22
Activity 16- Avoidance hierarchy	23
Activity 17- Understanding self confidence	24
Activity 18- Positive affirmation word search	26
Activity 19- The Power of yet	27
Activity 20- RAYS OF SUN	28
Activity 21- Gratitude jar	29

Activity 22- Grateful to be me	30
Activity 23- Automatic thoughts	31
Activity 24- Overcoming avoidance	33
Activity 25- F.A.C.E	35
Activity 26- Reflect and colour	37
Activity 27- Behavioural experiment	38
Activity 28- Positive self talk	40
Activity 29- Beyond our control	42
Activity 30- Helicopter view	43
Activity 31- My Mental Health CV	44
Activity 32- Goal Genie	45
Activity 33- Communication Styles	47
Activity 34- Finding Alternative thoughts	48
Activity 35- Silence	50
Activity 36- Noticing sensations	51
Activity 37- Life Map	52
Activity 38- Colour circle	54
Activity 39- Check box	55
Activity 40- You did it!	56


ACTIVITY 1- ABOUT ME

Let us know a little bit more about you

My Name is:

My dream job:

My nickname is:



My favourite place:

Something you wouldn't know about me by looking at me:

If I could have a superpower it would be:

ACTIVITY 2- SETTING GOALS

It is important to set yourself goals throughout life so that you always know which direction you want to go in. It is important to note though that your goals do not have to be set in stone, there is always room for growth and change!

Where do you want to see yourself in:
l week?
l month?
l year?
5 years?
How are you going to achieve your goals?

ACTIVITY 3- MY GREAT MINDS PASSPORT

Fill this passport out as best you can, it can then be used by teacher and adults who assist you so that they know the best way to help you.

	Name:
	Year Group:
Photograph	Form Tutor:
	Primary Need:

What People Like and Admire About Me

What's Important To Me

My Hobbies and Clubs Include:

How best to s	upport me:
My Outcomes:	How You Can Identify Me:
My Goldonies.	110W 100 Call Idelling Mc.
	Any Other Comments:

ACTIVITY 4- THE TREE

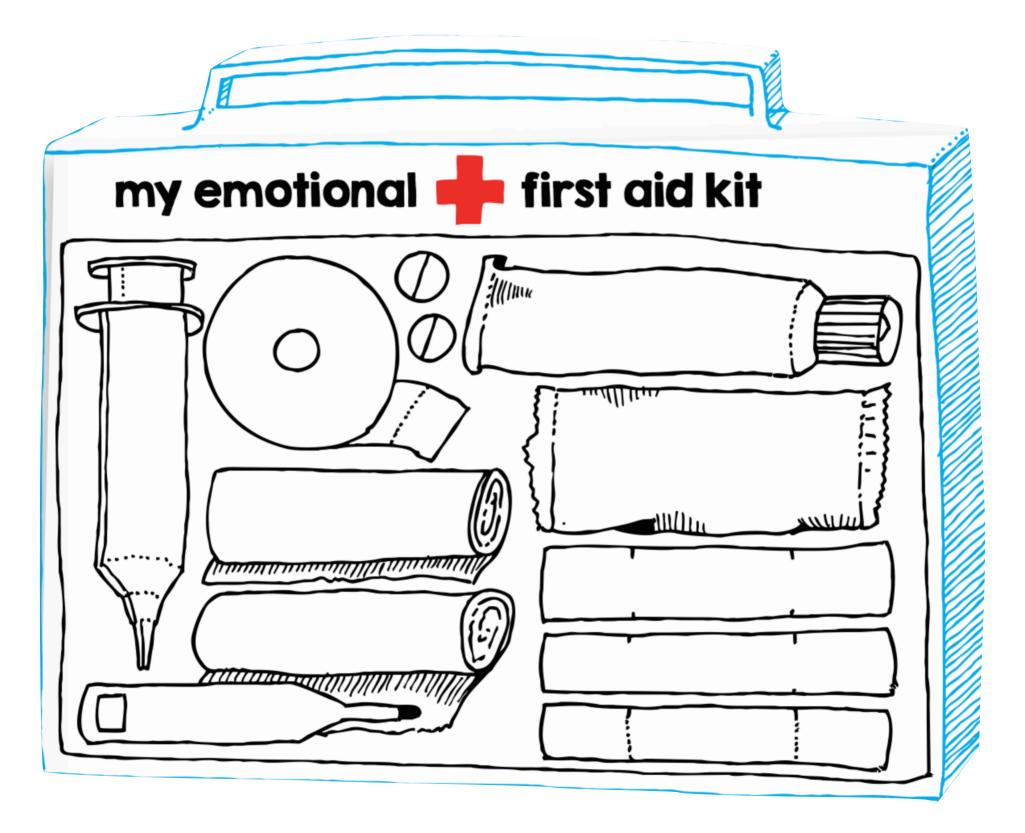
Just like a tree needs strong roots and support in order for it to stand tall, so do humans. Fill out the tree below with people you can count on. Put friends and other young people in the branches and adults in the roots.

Include people who you haven't seen for a while as well as those who are in your everyday life.



ACTIVITY 5- EMOTIONAL FIRST AID

Write in the first aid kit something that you do to help yourself when you feel stressed, upset or angry. These could be things that you haven't done in a while or things that you have learnt that you would like to use in the future.



ACTIVITY 6- A FRIEND IN NEED IS A FRIEND INDEED!

read through the friend boxes below and then highlight them in 3 colours:

GREEN- Top things I want from my friend

AMBER- Sometimes I want this from a friend and sometimes I do not

RED- Definitely do not want this from a friend

Contacts you when you have Gives you advise been off school for a while Tells you that they're worried Listens to you about you when you're not yourself Offers to come to the doctor Gives you a hug with you Tells you what they would do Tells you what to do

Blames you

Knows how you really feel

Tells other people about your problems

You can be silly around each other

They call you just to say 'hi'

Sticks up for you

Know how to cheer you up

Makes you laugh

Ignores you when you're having a bad time

Comes round to see if you're ok

ACTIVITY 7- 10 QUESTIONS

Reflect back over the last week

1- What happened this week which made you stop and thir	ık?
2- What happened this week that made you keep on going	g?
	_
2 What can you loarn from this?	
3- What can you learn from this?	

4- What mistake did you make which taught you something?
5- What did you try hard at this week?
6- What strategy are you going to try now?
7- What will you do to challenge yourself this week?

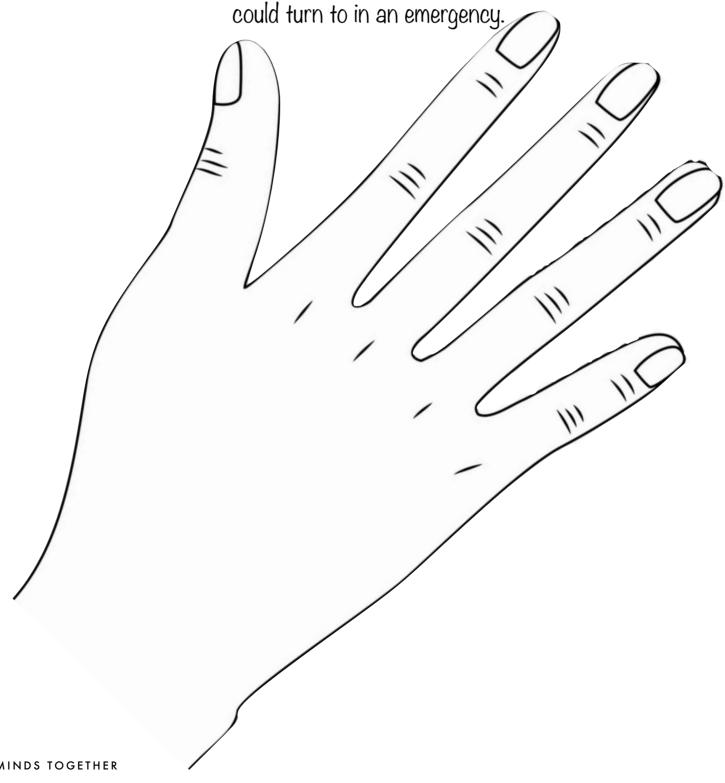
•	8- What will you do to improve your work?
S	9- What will you do to improve your talent?
1	0- What will you do to solve this problem?

8- A TROUBLE SHARED IS TROUBLE HALVED

It's really important to reach out for support when you feel low, anxious or stressed. Research has proven that sharing your feelings can really reduce these negative feelings!

- Write one person in each finger that you could reach out and talk to if you ever need it. This could include adults, friends, people you do not speak with often and people you speak to all the time.
 - On the Fingernails write any online networks you belong to e.g. Facebook, WhatsApp.

- On the wrists write any other sources of support that you could use and also somewhere you



ACTIVITY 9- SAY THIS INSTEAD

Read these comments aloud and then come up with a growth mindset alternative that you can say to yourself

instead.									
Example: I'm not good at this I can't do this yet									
I give up									
It's good enough									
I made a mistake									
This is too hard									
I'm really good at maths									
I will never be as clever as them									
I can't do this									
I can't make this any better									

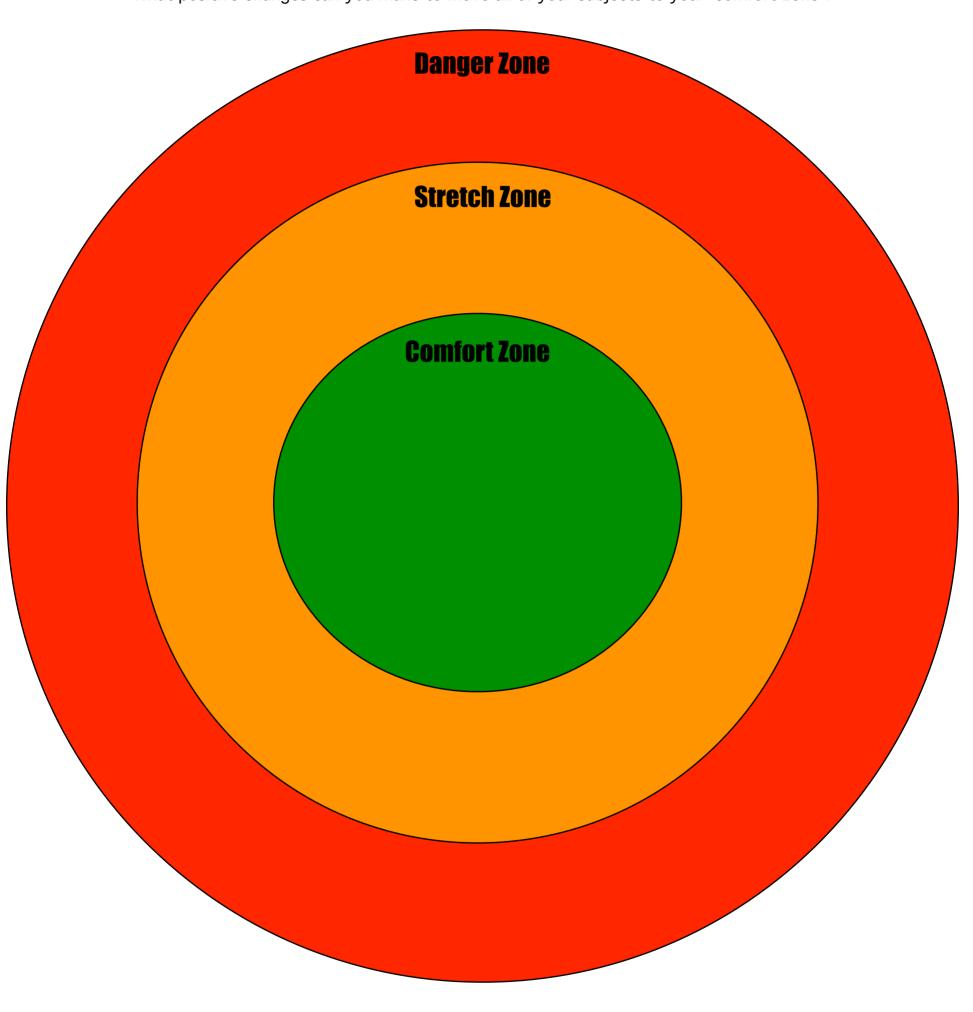
© GREAT MINDS TOGETHER PAGE 16

They can't do it

ACTIVITY 10- LEARNING ZONES

Write a list of all of the subjects that you study or would like to study and then sort them in to their own zone.

What positive changes can you make to move all of your subjects to your 'comfort zone'?



ACTIVITY 11- A GAME OF CONSEQUENCES

Every time you make an action it has a consequence. Read each scenario below and fill out 'what happens next?' each time until you come to the end of the story. Which story worked out better for Ava.

Ava took a mock exam in Music which is her favourite subject. She doesn't do as well as she had hoped.	Ava took a mock exam in music which is her favourite subject. She doesn't do as well as she had hoped.							
She thinks to herself:	She thinks to herself:							
'I must be really bad at music. Everyone must thinks I'm terrible. What's the point? I am going to stop trying.' She feels: Worthless and upset.	'I'm usually really good at music but I was tired and distracted that week. I also didn't much when I should have done. I think I can do better next time if I approach it differently.'							
	She feels: Positive and determined.							
What happens next?	What happens next?							
What happens next?	her favourite subject. She doesn't do as well as she had hoped. She thinks to herself: 'I'm usually really good at music but I was tired and distracted that week. I also didn't much when I should have done. I think I can do better next time if I approach it differently.' She feels: Positive and determined.							
What happens next?	What happens next?							

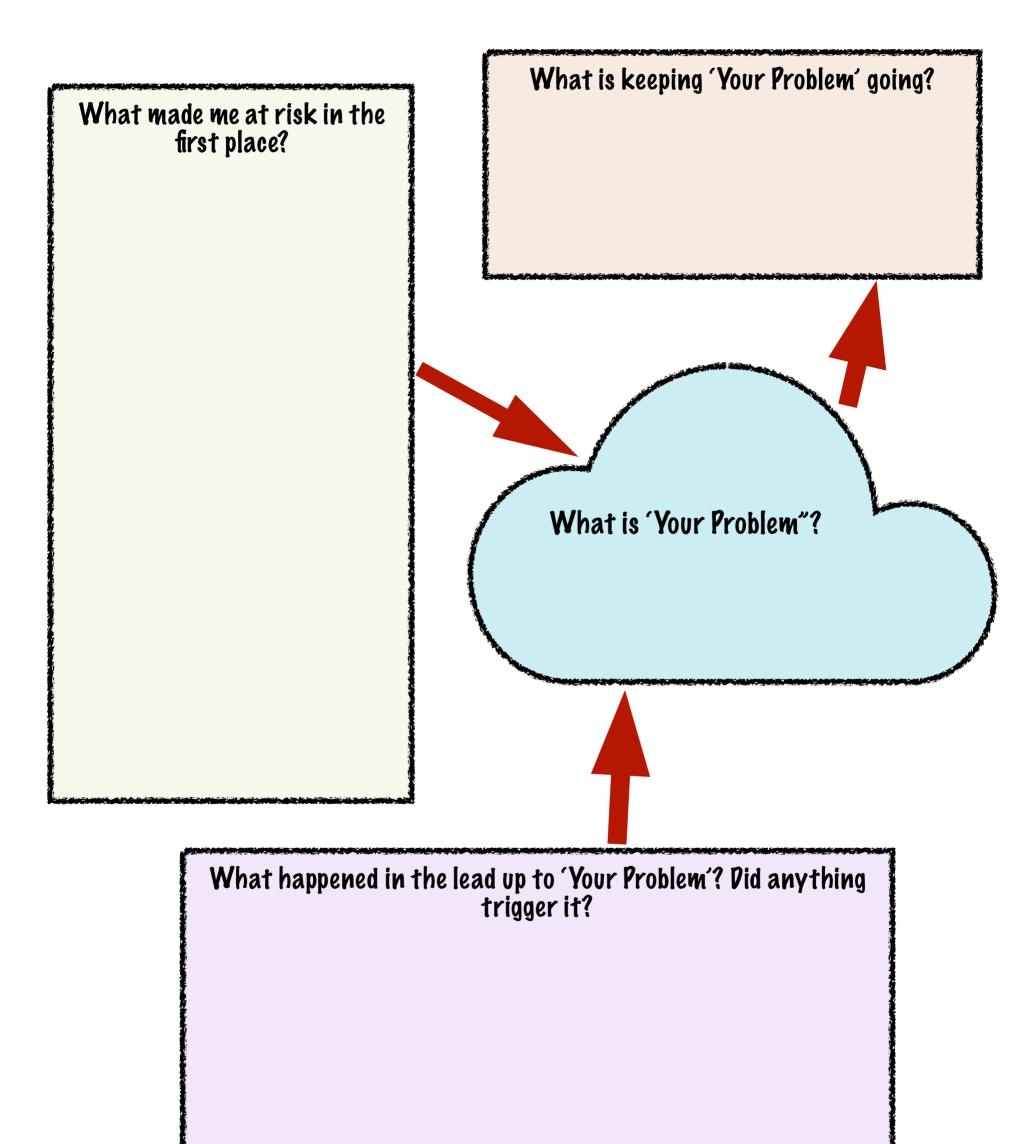
ACTIVITY 12- MINDFULNESS ART

Take a moment to relax and breathe, if you would like colour in the sheet below. Around the edge write down some of the awesome traits that you have as a person.



ACTIVITY 13- PROBLEM CYCLE

When you have a problem, use this chart to work out how to get out of the 'problem' cycle.




ACTIVITY 14- THE MASK

In life we sometimes wear masks to hide our faces, for example when we dress up for Halloween. However we sometimes wear 'Imaginary Masks'- we use them to hide our feelings from other people. You're wearing an imaginary mask when you pretend that you're feeling one way to people, when on the inside you do not really feel this way.

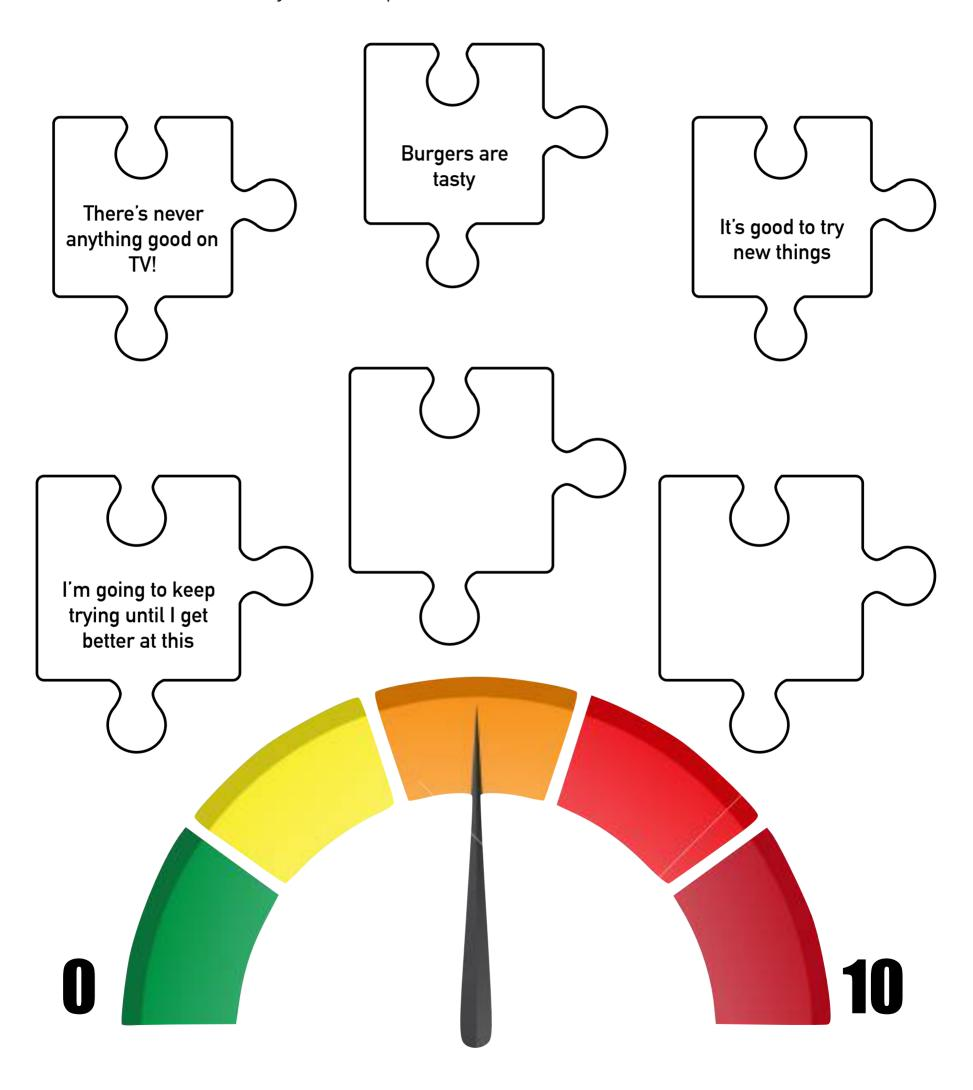
An example of wearing an imaginary mask is saying that you don't care about something when you actually do or acting angry when really what you feel is hurt.

Can you think of any examples of times when you have had to wear an 'imaginary mask'? In the space below draw the mask(s) that you have worn in the past and note down why you felt you had to wear it.



ACTIVITY 15- BELIEF-O-METER

Having a thought does not mean that it is true, or that we have to believe it at all. Use the dial below to rate how much you believe (or don't) each piece of thought. Then write down some of the thoughts you have had recently in the blank pieces and rate them on the belief-o-meter.



ACTIVITY 16- AVOIDANCE HIERARCHY

Construct a ladder of places or situations that you avoid. At the top of the ladder write down the things which make you feel most anxious. At the bottom of the ladder write places or situations that you avoid, but they don't bother you as much. In the middle of the ladder put the 'in between'. Give each one a rating from 0% anxiety to 100% anxiety of how you would feel approaching these situations. Once you've done this, come up with a plan of how you can approach each situation and knock the anxiety off the ladder.

Situation	Anxiety (0-100%)

© GREAT MINDS TOGETHER

ACTIVITY 17- UNDERSTANDING SELF CONFIDENCE

Use this worksheet to come up with an 'action plan' of how you can boost your self confidence!

Part A

recall a time when you felt confident

1- How would you describe the situation? What was happening?

- 2- What were you saying to yourself about the situation? What kind of language did you uee?
- 3- What physical sensations and feelings were you aware of?
- 4- What did you do as a result of this?

Part B

recall a time when you felt that your confidence was low

1- How would you describe the situation? What was happening?

- 2- What were you saying to yourself about the situation? What kind of language did you uee?
- 3- What physical sensations and feelings were you aware of?

4- What did you do as a result of this?

Part C

use your notes from part A and B combined to come up with your 'self confidence action plan' for time where you feel that your self confidence is low.

1- What positive statement could I say to myself to be reminded of my power?

2- What could I do that would help me feel differently

3- What could I do differently next time I am in this situation? What actions would empower me?

ACTIVITY 18- POSITIVE AFFIRMATION WORD SEARCH

Find and hilight all of the positive affirmations within the gird below.

Н	М	٧	Н	В	R	Α	N	R	Υ	В	Z	Υ	Р	Χ	0	Χ	Ν	Т	D	Q	1	R	Χ
C	R	A	Z	٧	J	A	C	Р	S	W	Ε	Ε	A	M	Q	U	Н	Α	Р	Р	Υ	C	S
F	F	R	Z	Н	S	J	F	Н	0	R	Н	Р	G	K	Ε	U	٧	U	U	В	D	D	L
Ι	Т	Р	W	Q	W	Н	C	A	D	М	I	R	Ε	D	Р	Ι	В	D	P	F	J	Α	A
٧	С	J	M	Ε	Α	N	Ι	N	G	F	U	L	٧	U	G	F	D	G	U	L	L	L	Н
W	В	S	G	Н	Α	N	D	S	0	M	Ε	Т	0	M	W	S	Т	R	0	N	G	Z	N
W	Ε	С	٧	Q	L	Н	R	G	Κ	Ν	D	G	L	Q	L	Κ	A	Κ	0	L	٧	W	S
٧	A	0	Χ	X	Ε	L	W	Ι	Κ	R	L	Ε	Υ	J	F	L	٧	R	M	J	A	C	A
S	U	M	Т	X	Н	R	Z	Χ	Р	R	G	Ε	N	Ε	R	0	U	S	Ε	C	L	F	D
C	Т	Р	Χ	U	F	U	Ν	N	Υ	U	J	M	В	K	L	W	U	0	G	X	U	C	Т
	I																					L	
Ε	F	S	Υ	0	Н	Ε	Υ	S	Ε	F	I	M	J	J	U	W	U	W	L	S	В	Ε	Ι
Α	U	S	W	٧	J	L	Ε	A	D	Ε	R	X	W	K	Υ	Т	Ε	I	М	J	L	٧	X
Т	L	I	G	I	В	C	В	Χ	Р	F	Р	A	U	S	M	D	Р	M	J	Ε	Ε	Ε	C
I	٧	0	0	N	U	A	S	R	Κ	C	0	U	Q	Α	U	Χ	Т	Α	Ε	S	N	R	Ε
٧	M	N	0	G	Α	R	В	Ε	D	R	S	M	Α	R	Т	I	S	G	0	В	Χ	Т	I
Ε	Н	A	D	Q	C	I	Ν	Z	W	Ε	I	L	Р	Ι	Н	Т	J	I	В	R	Н	Z	D
S	I	Т	В	J	L	N	Т	Р	C	L	Т	K	I	Т	R	Р	Ε	Ν	С	A	٧	J	L
L	C	Ε	I	U	R	G	J	S	В	I	I	S	K	C	Υ	Z	Н	Α	Z	٧	В	Ν	A
Ρ	K	Z	G	K	J	F	Χ	В	Υ	Α	٧	F	G	W	C	F	M	Т	R	Ε	Ε	C	K
D	C	G	U	Н	D	U	Т	S	W	В	Ε	X	В	S	0	K	D	I	Z	U	W	W	R
R	٧	G	0	W	M	٧	٧	Ε	G	L	Ε	R	Υ	W	Χ	M	C	٧	Ε	0	Ε	0	G
C	0	N	F	I	D	Ε	N	Т	G	Ε	М	Н	W	M	0	L	Т	Ε	Υ	J	G	W	F
Z	٧	R	G	U	W	Р	F	R	Ι	Ε	N	D	L	Υ	W	0	N	D	Ε	R	F	U	L

WONDERFUL
RELIABLE
LEADER
HANDSOME
FRIENDLY
CLEVER
ADMIRED

VALUABLE
POSITIVE
INDEPENDENT
GOOD
CREATIVE
CARING

STRONG
MEANINGFUL
IMAGINATIVE
GENEROUS
CONFIDENT
BRAVE

SMART
LOVING
HAPPY
FUNNY
COMPASSIONATE
BEAUTIFUL


ACTIVITY 19- THE POWER OF YET

Before you knew how do do something, you didn't know how to do it YET.

-	Draw something you can do really well	
		Finish the sentences below:
		I CAN'T
		YET
	How did you become good at it?	
		I DON'T KNOW
		VFT


ACTIVITY 20- RAYS OF SUN

Affirmations remind us of who we are, they can help up feel confident. Create your own affirmations and write them into the rays below.



ACTIVITY 21- GRATITUDE JAR

Think about everything in your life that you are grateful for- this could be people, events or physical things. Write what and why you are grateful for inside your 'Gratitude Jar'. If you would like you can also decorate your jar.



ACTIVITY 22- GRATEFUL TO BE ME

Think back over the past few days, what are you grateful for?

What SKILLS do you have that you're grateful for?		
What have you done recently that made you feel PROUD?		
Write 3 things which you are grateful for		

ACTIVITY 23- AUTOMATIC THOUGHTS

Our thoughts, all 70,000 to 100,000 of them every day, are constantly helping us to interpret the world around us, describing what is happening and trying to make sense of it by helping us to interpret events, sights, sounds, smells and feelings.

Thoughts are simply electro-chemical impulses in our brain.

THOUGHTS ARE NOT STATEMENTS OF FACT

DONT BELIVE EVERYTHING YOU THINK!

CBT says that it is not the event which causes our emotional and behavioural reactions, but the meaning we give that event- what we think ABOUT that event.



Because of our previous experiences, our upbringing, our culture, religious beliefs and family values, we may well make very different meanings of situations than someone else. These thoughts result in our physical and emotional reactions.

Particular types of thoughts tend to lead to particular emotions.

Thoughts	Emotion	Behaviour
I'm in danger and I won't be able to cope with it	Anxiety, Fear	AvoidEscape
I'm being treated unfairly and I won't stand for it	Anger, Frustration	ConfrontDefend
Everything is hopeless- I'm totally worthless, no-one likes me and nothing can change	Depression	WithdrawIsolate

Automatic thoughts...

- Can be words, an image, a memory, a physical sensation, an imagined sound, or based on 'intuition'- a sense of just 'knowing'.
- Believable- we tend to automatically believe our thoughts, usually not stopping to question their validity. When another driver cuts me up, I might judge that he's a selfish worthless toad, but in fact, he might be taking his wife to hospital who is just about to give birth. Thoughts are not necessarily true, accurate or helpful. Often based on emotion (rather than facts), which drives our opinion.
- Are automatic. They just happen, popping into your head and you often won't even notice them.
- Our thoughts are ours- they can be quite specific to us, perhaps because of our present or past experience, knowledge, values or culture, or just for no good reason at all. Some thoughts are so out of keeping with all those things, and that can make them all the more distressing- because we add some meaning about why we had them.
- Habitual and persistent- our thoughts seem to repeat over and over, and the more they repeat, the more believable they seem. They set off a whole chain of new related thoughts that lead us to feel worse and worse. They can follow themes, for shot periods, or very often, throughout years and decades.

ACTIVITY 24- OVERCOMING AVOIDANCE

We try to avoid the situations, people and places and/or even thoughts which are likely to distress us. This avoidance helps prevent us becoming distressed in the short-term, but is one of the main factors which keeps the problem going over a long time. Avoidance also interferes greatly with our everyday lives. To overcome our problem, we need to overcome the avoidance.

Write down all the things (e.g situations, people, places, TV/Radio/Newspaper/Internet, Thoughts) that you try to avoid. Once you have your list, write a number from 0-10 alongside each item, according to how distressing that item is. (10 is most feared or distressing and 0 is not distressing).

Feared situation, people, places, media, etc	Distress rating 0-10

Now write the list ag bottom, of the list	gain with the most feared or distressing item at the top of the list and the least feared at the

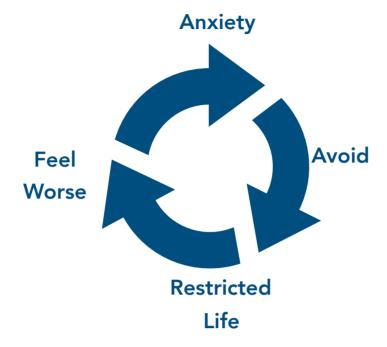
In starting to overcome the avoidance, take the least feared or distressing item and think about how you can face this trigger. You might want to break it down into smaller steps. Write down what you need to do, including any steps. You could also write down reminders of your coping strategies.

Feared situation	Steps I need to take to face the feared situation	Coping strategies I can use during the feared situation

Do the same process for each item on the list, repeating each step frequently and stay in the situation in spite of the anxiety (use your coping strategies to help you). Gradually and slowly work your way up from the leas feared to the most feared situation.)

ACTIVITY 25- F.A.C.E

Overcome your anxiety by learning to FACE the situations you normally avoid.



Find and identify your target what you would like to be able to face, rather than what you avoid



ction- decide on the steps you need to take

Coping- identify and use your coping strategies

Evaluate- how did it go


Find

Identify what you would like to be able to FACE, rather than avoid. You could write a list of several targets to face, then choose one that is not too distressing. You can gradually work through the list from least to most distressing.

Action Decide on the steps you need to take. Break it down into manageable chun leading up to the top or BIG one. Take one step at a tome, starting at the beginning to the top of BIG one.	
Coping Write down all your coping strategies and use those that are going to be me	ost useful for that situation.
Evaluate After you've actioned the steps, review how things went. What went well? I could you do differently next time?	What didn't go well? What

ACTIVITY 26- REFLECT AND COLOUR

Relax have a moment to reflect on your week so far whilst colouring this page.



ACTIVITY 27- BEHAVIOURAL EXPERIMENT

Think of one of the negative beliefs you have within school- for example 'I can't do maths because I'm not smart enough'. Let's challenge that belief and experiment with how we can change it into something positive!

Step 1- Belief or rule to be tested Right now, the strength of this belief is:
An alternative might be
Step 2- Planning This is the experiment we've agreed:
What do you predict will happen?
How sure are you that this will happen? (0-100%)
Safety behaviours I need to drop during this experiment
The evidence I will use to judge which belief is more likely to be true

Step 3- Experiment Now carry out this experiment and note what happened/didn't happen
Chan 4 Dalhweis
Step 4- Debreif re-rate your beliefs from step 1. Right now the strength of my belief is:
What happened? Did it fit with your prediction?
Re-rate your original prediction.
What can I conclude from this experiment?
Do I need to do any further experiments in light of this one?

ACTIVITY 28- POSITIVE SELF TALK

Positive statements encourage us and help is cope through distressing times. We can say these encouraging words to ourselves, and be our own personal coach. We have all survived some very distressing times and can use those experiences to encourage us through current difficulties. Examples of coping thoughts might be:

- Stop and breathe, I can do this
- This will pass
- I can be anxious/angry/sad and still deal with this
- · I have done this before and can do it again
- · This feels bad, it's a normal bodily reaction- it will pass
- · This feels bad, and feelings are very often wrong
- This won't last forever
- Short term pain is for long term gain
- I can feel bad and still chose to take a new and healthy direction
- · I don't need to rush, I can take things slowly
- · I feel this way because of my past experiences but I am safe right now
- · Keep calm and carry on I can learn from this and it will be easier next time
- · I can use my coping skills to get through this
- · This is difficult and it is uncomfortable, but it is only temporary

On the table below, write down a coping thought or positive statement for each difficult or distressing situationsomething that you can tell yourself that will help you get through. Write them down on a piece of card and carry it in your pocket or handbag to help remind you.

Difficult or distressing situation	Coping thought/ positive statement

ACTIVITY 29- BEYOND OUR CONTROL

A few years ago, the authorities banned flying for a few days due to the volcanic ash cloud lying over Europe. Many thousands of people all over the world felt anxious, frustrated and sad about not being able to fly.

In that situation, what is in our control? As frustrating as it is, as anxious as we feel about (the consequences of) not getting to our destination, as sad as we feel about missing important events, there is little we can do. The air safety organisations have to put safety first, and order no-flying. A volcanic ash cloud for Iceland is totally beyond our control.

If it's out of our control, then what can we do about it? In this situation, there are things we can do- contacting others, making arrangements for accommodation and booking alternative travel.

We could fight and struggle; we can get angry and upset and perhaps blame others. But, in the struggling we're just adding to the already difficult situation. Many times, even though we'd like to change the situation we're in, or change other people, all we can do is change ourselves- what we think, our attitude towards it, what we do.




If some situations are beyond our control- we can struggle and fight, or we can just accept that 'it is what it is'. Acceptance is not about judging to be good or agreeing with it, it's about not giving it permission to go on forever and not giving up on other options.

We are faced with many similar situations all the time. Situations that we find ourselves in, that we can have little control over- bereavements losing a job, illness, being bullied, debt relationship break-ups or difficulties. Perhaps some can be situations that we can have been partly responsible for bringing about, but we have little control over now. These are situations where we have a little control over, some we have a lot.

- How much control do I have? What is outside my control?
- 'it is what it is' I'm not agreeing with or giving up on it, but I can let it go for now.
- If I can't change the situation, can I change the way I think or do about it?
- What can I do which is within my control?

In the cloud below write down a time where you had an 'Ash Cloud' and how you overcame it



ACTIVITY 30- HELICOPTER VIEW

In any stressful situation it's easy to get caught up in the emotion, which skews our view of things. Completing this worksheet will help you see a different perspective:




ACTIVITY 31- MY MENTAL HEALTH CV

Fill out this CV with as much detail as possible

My current problems:		My Life- Significant events
My strengths:		
What helps:	What doesn't help:	
My Future Direction:		

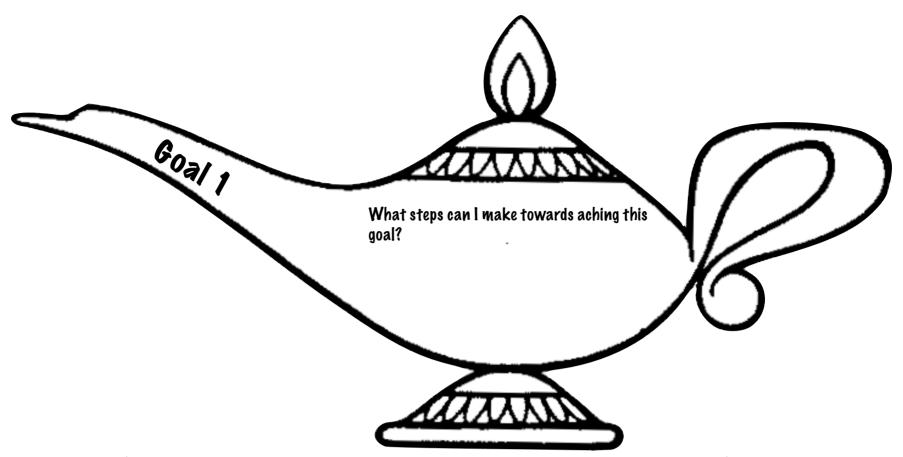
ACTIVITY 32- GOAL GENIE

Think of your career/ school goals. What do you need to do to get there. Be the genie in your own life, just like they grant 3 wishes, set yourself 3 goals to help you achieve this and note how you are going to do it.



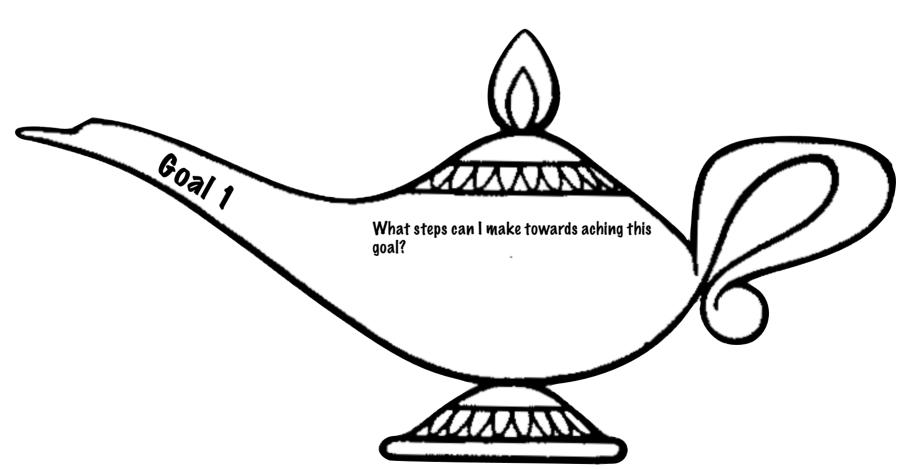
On a scale of 1-10 with 0 being totally not achieved and 10 being completely achieved, how far along the scale am I now, with regard to this goal?

1 2 3 4 5 6 7 8 9 10



On a scale of 1-10 with 0 being totally not achieved and 10 being completely achieved, how far along the scale am I now, with regard to this goal?

1 2 3 4 5 6 7 8 9 10



On a scale of 1-10 with 0 being totally not achieved and 10 being completely achieved, how far along the scale am I now, with regard to this goal?

1 2 3 4 5 6 7 8 9 10

© GREAT MINDS TOGETHER

ACTIVITY 33- COMMUNICATION STYLES

Let's discuss communication, reflect on yourself and how you communicate with people

Assertive

Aggressive

Passive

General	Compliant, submissive, talks little, vague, non-committal communication, puts self down, praises others "I don't mind that's fine	Actions and expressions fir with words spoken, firm but polite and clear messages, respectful of self and others "That's a good idea, and	Sarcastic, harsh, always right, superior, know it all, interrupts, talks over others, critical, put-downs, patronising, disrespectful of others
	yes alright"	how about if we did this too" or "I can see that, but I'd really like"	"This is what we're doing, if you don't like it, tough"
Beliefs	You're okay, I'm not	I'm okay, you're okay	I'm okay, you're not
	Has no option other that that the other person/people are always more important, so it doesn't matter what they think anyway	Believes or acts as if all the individuals involved are equal, each deserving of respect, and no more entitled than the other to have things done their way	Believe they are entitled to have things done their way, the way they want it to be done, because they are right and others (and their needs) are less important
Eyes	Avoids eye contact, looks down, teary, pleading	Warm, welcoming, friendly, comfortable eye contact	Narrow, emotionless staring, expressionless
Posture	Makes body smaller stooped, leaning, hunched shoulders	Relxed, open, welcoming	Makes body bigger- upright, head high, shoulders out, hands on hips
Hands	Together, fidgety, clammy	Open, friendly and appropriate gestures	Pointing fingers, making fists, clenched, hands on hips
Concequences	Give in to others, don't get what we want or need, self- critical thoughts, miserable	Good relationships with others, happy with outcome and to compromise	Make enemies, upset others and self, feel angry and resentful

ACTIVITY 34- FINDING ALTERNATIVE THOUGHTS

Read through the table of thoughts. Add your own to each category.

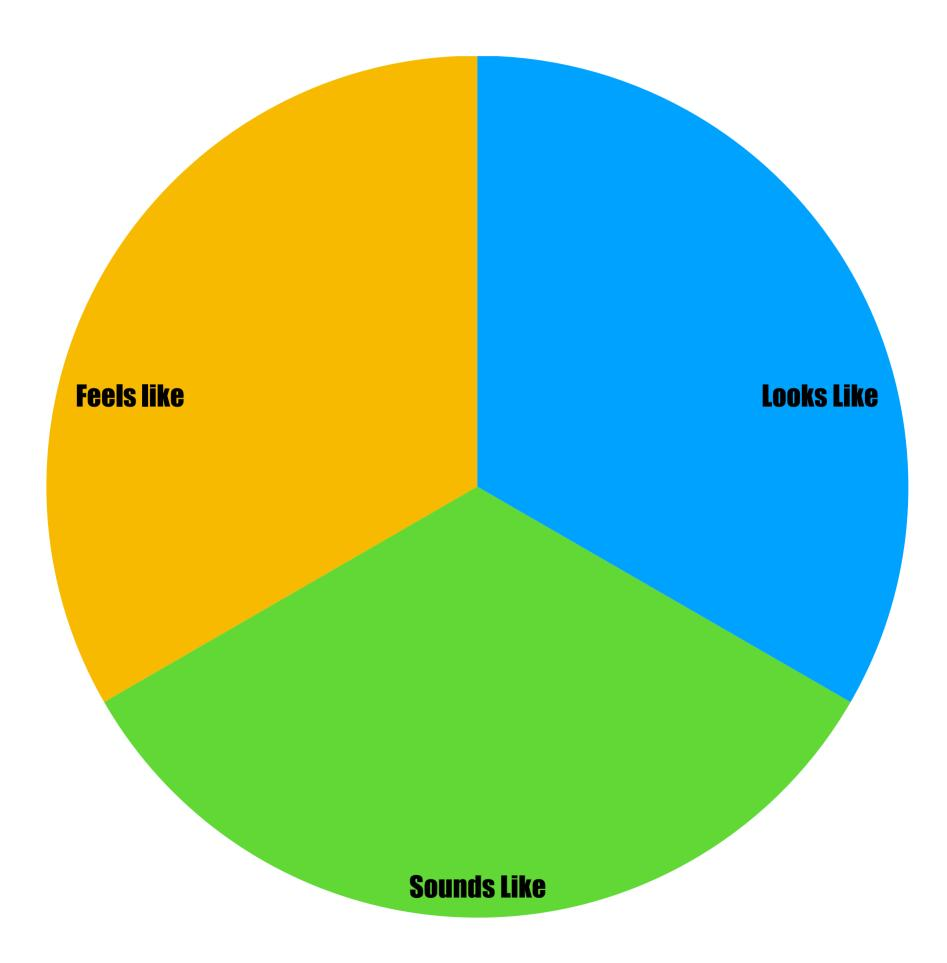
Unhelpful thinking habit	Alternative more balanced thought
Mental filter	Am I only noticing the bad stuff? Am I filtering out the positives? What would be more realistic?
Mind reading	Am I assuming that I know what others are thinking? What's the evidence? Those are my own thoughts, not theirs. Is there another, more balanced way of looking at it?
Prdiction	Am I thinking that I can predict the future? How likely is it that it might really happen?
Compare and despair	Am I comparing myself to others too much? What would be a more balanced way of looking at it?
Critical self	There I go, that internal bully is at it again. Would most people who know me really say that about me? Is it something that I am totally responsible for?
Should and musts	Am I putting more pressure on myself, setting up expectations of myself that are almost impossible? What would be more realistic?
Judgements	I'm making an ovation about the situation or person. It's how I make sense of the world, but that does not mean my judgements are always right or helpful. Is there another perspective?

Great Minds Together- Growth mindset program

Emotional reasoning	Just because it feels bad, doesn't necessarily mean it is bad. My feelings are just a reaction to my thoughts- and thoughts are just automatic brain reflexes
Mountains and molehills	Am I exaggerating the risk of the danger? Or am I exaggerating the negative and minimising the positives? How would someone else see it? What's the bigger picture?
Catastrophising	OK thinking that the worst possible thing will definitely happen isn't really helpful right now. What's most likely to happen?
Black and white thinking	Things aren't either completely white or completely black- they are shoes of grey. Where is this on the spectrum?
Memories	This is just a reminder of the past. That was the, and this is now. Even though this memory makes me feel upset, it's not actually happening right now.

ACTIVITY 35- SILENCE

Sometimes silence can be daunting, however silence can also help you to calm down, connect with your inner emotions and concentrate. Sit now for 1 minute in silence. Once the minute is over, reflect and write down in the chart below what silence feels, sounds and looks like. How can you use silence to your advantage?



ACTIVITY 36- NOTICING SENSATIONS

Clear your mind and focus your attention on the following for one minute each. Without judgement, write down how they feel at this present moment













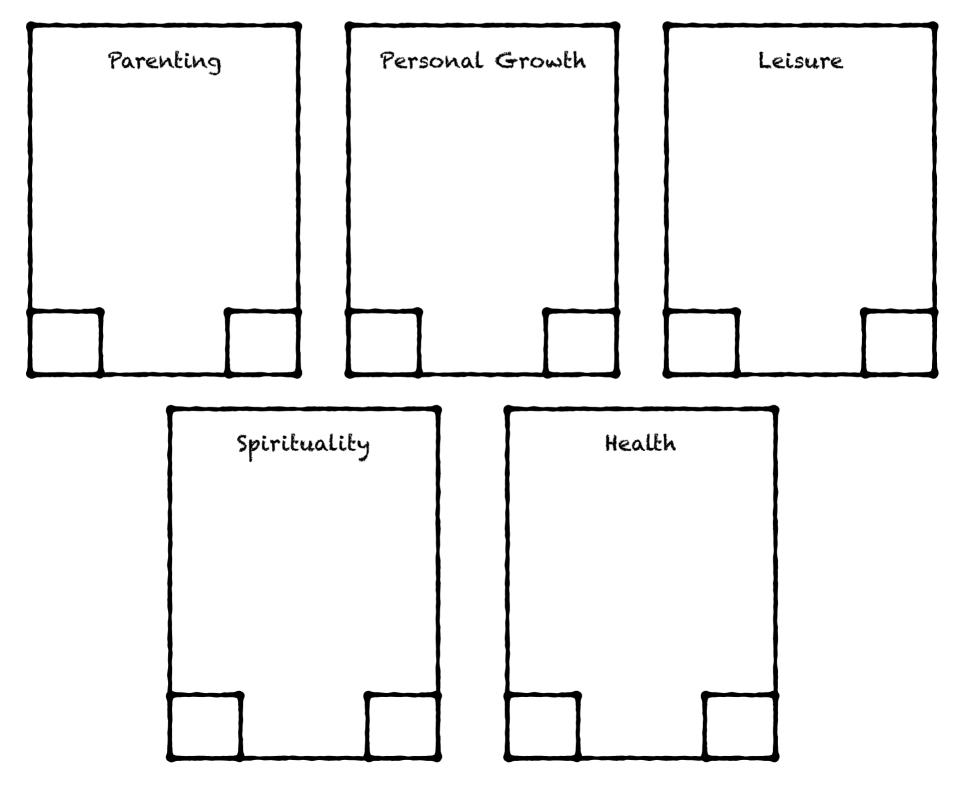
ACTIVITY 37-LIFE MAP

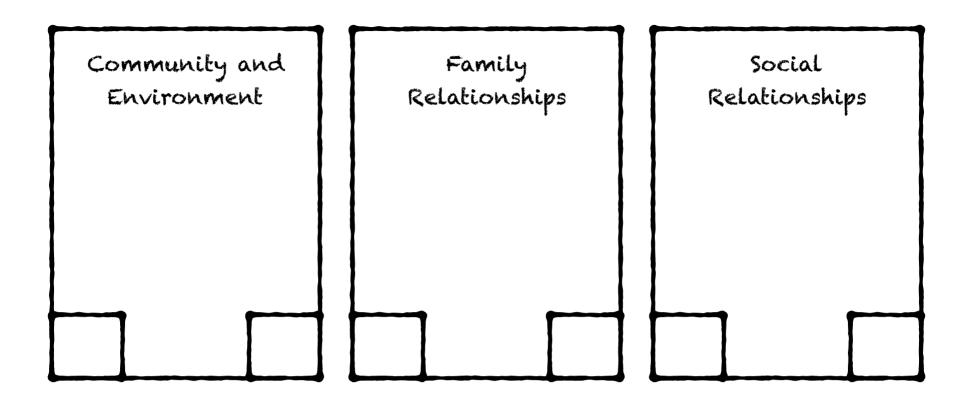
In the main part of each large box, write a few key words about what is important or meaningful to you in this domain of life: What sort of person do you want to be? What sort of personal strengths and qualities do you want to cultivate? What you want to stand for? What do you want to do? How do you ideally want to behave? (If a box seems irrelevant to you, that's okay: just leave it blank. If you get stuck on a box, then skip it, and come back to it later. And it's okay if the same words appear in several or all boxes: this helps you identify core values that cut through many domains of life.)

Once you've done that for all boxes, go through them and in the left small square inside each box, mark on a scale of 0-10 how important these values are to you, at this point in your life: 0= no importance, 10= extremely important. (It's okay if several squares all have the same score.) Finally, in the right small square inside each box, mark on a scale of 0-10 how effectively you are living by these values right now. 0= not at all 10= living by them fully (Again, it's okay if several squares all have the same score.)

Finally have a good look at what you've written. What does this tell you about: a) What is important in your life?


b) What you are currently neglecting?





ACTIVITY 38- COLOUR CIRCLE

Write in each shape an aspect of your life for example, school, family... as you are colouring each section of the circle below, take some time to think and reflect about each section. If you feel you need to write down anything whilst doing this, feel free to do so.mY



ACTIVITY 39- CHECK BOX

You are coming to the end of your Great Minds Together 'Growth Mindset' program. Take this time to fill out the check boxes below, if there is anything else you feel you have learnt add it in too!

Throughout this programme I have learnt how to:

Present myself in a positive light
Present any issues I may need help with
Set short term, mid term and long term goals
Recognise my strengths
Turn a negative into a positive
Recognise all of the support available to me
Utilise the 'mental tools' I have gained to cope with stressful situations
Recognise the good and sift out the bad influences in my life
Build strong relationships with people
Replace negative language with positive language
Understand the consequences of my actions
Reflect on negative events and know how to prevent these from happening again
Open up and confide in the right people
Understand that not all thoughts are FACTS
Give myself praise
Overcome difficult situations

ACTIVITY 40- YOU DID IT!

Fill in your certificate and give yourself a well earned pat on the back!

